### Women in Miami-Dade County Education

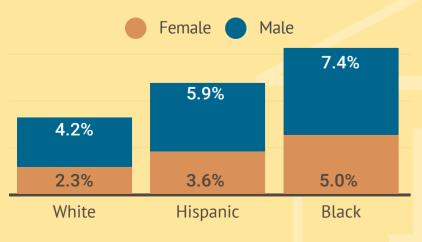
# Graduation Rate by Gender (2018-19) Women (MDC) 89% Men (MDC) 82% Women (FL) 90% Men (FL) 84%

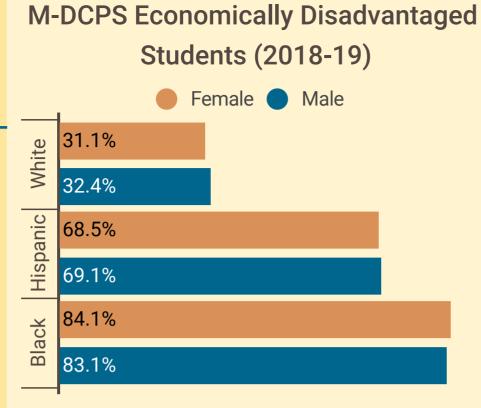
## Graduation Rate by Race/Ethnicity (2018-19)

Race/Ethnicity	Female	Male
White	95.1%	88.5%
Hispanic	89.7%	83.7%
Black	83.9%	74.9%

Female students in Miami-Dade County Public Schools (M-DCPS) graduated at a higher rate than male students across racial and ethnic groups.

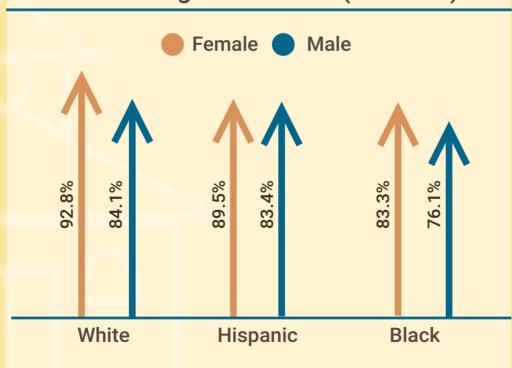
#### Cohort Drop-Out Rate by Race/Ethnicity (2018-19)






In Miami-Dade County, the largest group of economically disadvantaged public school students are Black students with 84.1% Black female and 83.1% Black male students qualifying for the free/reduced lunch program. The proportion of economically disadvantaged Black students in the program is substantially larger than Hispanic and White students, regardless of gender.

#### Graduation Rates of Economically Disadvantaged Students (2018-19)





#### Earnings Gap by Educational Attainment (2018)

From 2010 to 2018 women in Miami-Dade County with less than a high school diploma experienced the largest growth in income (7.2%); however, women with a graduate or professional degree now make 6.2% less in real dollars than they did in 2010.

Less than high school graduate

High school graduate (includes equivalency)

Some college or asso degree

Bachelor's degree

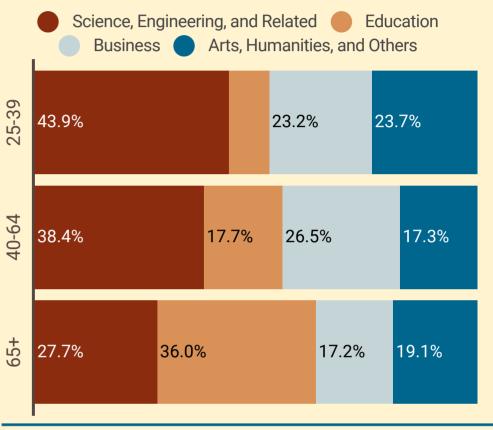
Graduate or profession degree

	Female	Male	Gap
	\$16,804	\$26,177	36%
)	\$21,704	\$29,377	26%
ciate's	\$30,076	\$35,507	15%
	\$39,731	\$45,814	13%
onal	\$51,298	\$75,273	32%

COUNTY

## Field of Bachelor's Degree by Age (2018)

In 2018, approximately 43.9% of bachelor's degrees obtained by residents within the 25 to 39 age group were in science, engineering, and related fields, down from 44.5% in 2017. Another 26.3% were in business fields, up from 26.1% in 2017.



## Women with STEM Degrees (25-39 age group)

In 2018, the percentage of all women in Miami-Dade with degrees in science, engineering, and related fields was 24.3%, a slight decrease from 26.9% in 2017.

> Jorge M. Pérez Metropolitan Center